

The **LHD series** is the premier drill in its class. The unique crowd design allows the mast, winch, Kelly, and rotary gearbox to feed the drill tool simultaneously, making it easier, safer, and more efficient. The LHD is available in several different models, including a "Short Mast" road-legal truckmounted unit, and a track-mounted unit. This versatile unit has the increased capacity and ability to drill larger diameter holes in even the toughest soil conditions.

Whether you prefer square or round Kelly bars, our multiple mast-height configurations on the LHD will give you the confidence you need for every job.

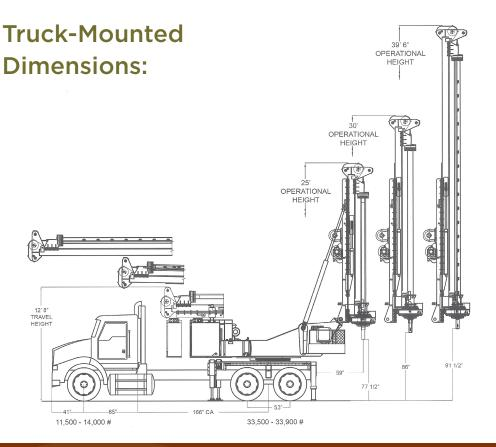


Want to take your LHD drill where other vehicles can't reach? Put it on a PowerBully Ask us for details.

LHD SPECIFICATIONS	STANDARD	METRIC
Max Pile Depth	22' - 70'	6.71 - 21.32m
Max Pile Diameter	6'	1.82m
Max Torque	40,000 ft./lbs.	54.23kNm
Max RPM (low)	22 rpm	22 rpm
Max RPM (mid)	56 rpm	56 rpm
Spin Off Speed	140 rpm	140 rpm
Crowd	48,100 lbs.	214 kN
Main Winch	12,000 lbs.	53.38 kN
Auxiliary Winch	8,000 lbs.	35.58 kN
Fuel Tank	50 gallons	189 liters
Engine - John Deere 4045	173 HP	173 HP

KELLY BAR TYPE	DRILL DEPTH*	WORK HEIGHT
4.5" x 7.25" Round	22'	25'
3.5" x 5" x 7" Square	35'	25'
3.5" x 5" x 7" Square	50'	30'
4.5" x 7.25" Round	50'	39' 6"
5" x 7" Square	50'	39' 6"
3.5" x 5" x 7" Square	70'	39' 6"





See all models on our website:

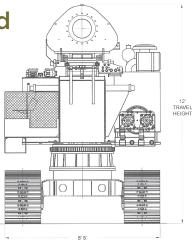


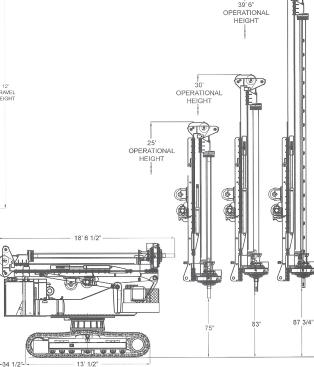
"In most construction projects, jobs are performed under fixed-price estimates, so productivity is what makes your money. *Spiradrill rigs have provided me with way more productivity than any other hole digger we've used.*"

-Jimmy Webb, Llano Auger Service

Crawler-Mounted Dimensions:









112 FM 153, Smithville, TX 78612 (512) 237-4140 | 800-380-0133